www.ultralevel.com.tw Tel:+886-2-29180118 Fax:+886-2-29181465 We Supply the Power Customers Need Iso9001

## 220W ~ 400W AC-DC Active PFC SWITCHING POWER SUPPLY PRL0602DN DUAL OUTPUT SERIES

## **FEATURES**:

- Compact 400W with 1U height Power Density: 11.11 watts/cu in
- Built-in Remote On-Off, Power Good, Fan Fail Alarm
- ♦ 5/ 12/ 24V Dual Output Optional Combinations
- Power Factor Corrected to EN61000-3-2 class D
- ♦ Variable Fan Speed & Low Acoustical Noise
- High Quality & Reliable Component Usage
- ♦ Approved to UL CUL TUV CB and CE
- ♦ 4 Mechanical Options
- Full Range AC Input



E Type: 7(L) x 4(W) x 1.6(H)"

## **PRODUCT SPECIFICATIONS:**

Input Voltage: 90 ~ 264Vac full range, 47 ~ 63Hz. Input Current: 8A at 90Vac.

Inrush Current: Max. 70A@230Vac & 35A@115Vac; both under cold start conditions.

Power Factor Correction: >0.9 @ Vin: 230Vac full load. Transient Response: Returns to within 1% in less than 2.5mS for a 50% load change and the peak transient does not excess 5%. Overshoot: Turn-on & off overshoot < 5% over nominal voltage. Efficiency: 75% minimum (Measuring at 230V and full load). Turn On Delay: 1.5 second maximum at 120 Vac.

Hold Up Time: 16 Msec minimum at 120 VAC and 75% of rated maximum load.

Adjustability: Output user adjustable +/-5% minimum. Fan Drive: 12VDC/300mA offering to drive an external fan. Fan Fail (FF) Alarm: Designated as FF on pin 3 of CN1 to monitor the status of fan. This signal is an open collector output rated for 15VDC/5mA sink current maximum, it will go high when a fan failure is detected.

**<u>Remote On-Off</u>**: Designated as **INH** on pin4 of CN1, requires a low signal to inhibit output.

Power Supply On: Green LED designated as LED1 on the PCB. Power Good: Designated as PG on CN1 and TTL high 100-500mS after DC regulation. It goes low at least 1mS before loss of regulation. Input Fusing Protection: One T8A/250V fuse inserted in primary. Over-Power Protection: 110~140% of I-Max; Auto-recovery. Short Circuit Protection: Trip without damage and auto-recovery. Over Voltage Protection: Unit latching down when output exceed

130% and recycle AC input to reset. **Over-Temperature Protection:** Unit protected of excessive operating ambient 110 °C±5 °C, and automatic recovery. **Operating Temperature:** 0°C to 70°C ambient, de-rating at 2.5% per degree from 50°C to 70°C.

Switching Frequency: PFC 68 kHz, PWM 55 kHz for D1224 & 50 kHz for other models.



U Type: 6(L) x 4(W) x 1.5(H)"





F Type: 6(L) x 4(W) x 2(H)"

**C Type :** 6(L) x 4(W) x 1.57(H)"



Storage Temperature: -20 to 85 °C. Operating Humidity: 5% to 90% RH, Non-condensing. Storage Humidity: 5% to 95% RH, Non-condensing. •EMC: EN 55032: 2015+A11: 2020, Class B •EN 61000-3-2: 2014. EN 61000-3-3: 2013 •EN 55035: 2017+A11: 2020 •IEC 61000-4-2: 2008, IEC 61000-4-3: 2020 •IEC 61000-4-4: 2012, IEC 61000-4-5: 2014+A1:2017 •IEC 61000-4-6: 2013+C1: 2015, IEC 61000-4-8: 2009 •IEC 61000-4-11: 2020+C1: 2020 Vibration: 5 ~ 50 Hz, acceleration 7.35 m/s\*s on X,Y and Z Axis. Safety Regulation: IEC/EN/UL 62368-1 Leakage Current: < 3.5mA @ 264Vac. (optional for 500uA max. at 240Vac / 300uA max. at 120Vac input) HI-POT Test: 1500 VAC input line to chassis (10mA DC cut off current); Isolating 3000VAC primary to secondary windings; Primary to core 1500VAC. All for 3 sec. Grounding Test: Apply 25 A from ground pin of the three prong plug to the far most earth. Max allowable resistance 0.1 ohm. Warranty: 2 years. MTBF: 100000 Hrs (according to MIL-HBK-217F) at 30 °C . Cooling: Internal fan is provided. Burn in: 45 +/- 5 degree C for 1 hour @230Vac with full load. Enclosure: U Type: 6(L) x 4(W) x 1.5(H) inches.

- U Type with top cover option:  $6(L) \times 4(W) \times 1.57(H)$  inches.
- E Type: 7(L) x 4(W) x 1.6(H) inches.

F Type: 6(L) x 4(W) x 2(H)inches.

Weight: Maximum weight is 800g.

Copy Right Ultra Level Tech Co., Ltd 2022, All Right Reserved. Specifications subject to change without notice.



www.ultralevel.com.tw Tel:+886-2-29180118 Fax:+886-2-29181465

We Supply the Power Customers Need ISO9001

## **OUTPUT VOLTAGE / CURRENT RATING CHART:** Measured at output power connector.

Model	Output Voltage	Max. Output Current		Regulation	Ripple &
Number		Type U & E & F (force air)	Type U, C (Convection)		Noise
PRL0602DNx-0512	V1:+5V	30A	15A	+/- 5%	1%
	V2:+12V	20.83A	13.33A	+/- 5%	1%
PRL0602DNx-0524	V1:+5V	30A	15A	+/- 5%	1%
	V2:+24V	10.42A	6.67A	+/- 5%	1%
PRL0602DNx-1224	V1:+12V	20.83A	12.5A	+/- 5%	1%
	V2:+24V	10.42A	8.33A	+/- 5%	1%

#### Note:

\* PRL0602DN series are designated as PRL0602DNx-y where x can be U (U-Chassis), C (U-chassis with top vented cover), E (Enclosed Type with side built-in fan) or F (Enclosed Type with top built-in fan); y can be 0512, 0524, 1224.

•For models U chassis type which need external forced airflow min. 26.84 CFM to achieve maximum power.

•Type U, E & F with forced air cooling: Total combined power of V1 and V2 not to exceed 400W for PRL0602DNx-1224 and 320W for other models.

•Type U & C with convection cooling: Total combined power of V1 and V2 not to exceed 200W for RL0602DNx-1224 and 180W for other models.

\* Ripple and noise is measured from 10KHZ to 20MHz bandwidth at output with parallel 0.1µF ceramic and 22µF electrolytic capacitors.

\* 10% minimum load is required to maintain the ripple and regulation.

\* Output is fully isolated.

## **OUTLINE DRAWING:**

#### Input and Output Connector (CN2):

Terminal block: Howder Part No. HD-121-7P or Molex: Mating JST VH series.

PCB labeling: L = Line; N = Neutral; G = Chassis Ground.

Output Pin Assignment: (See table in right).

**Mounting Inserts:** 6 Places M4X0.7. Maximum Penetration 2mm sees outline drawing for location.

#### Logic Signal Connector (CN1):

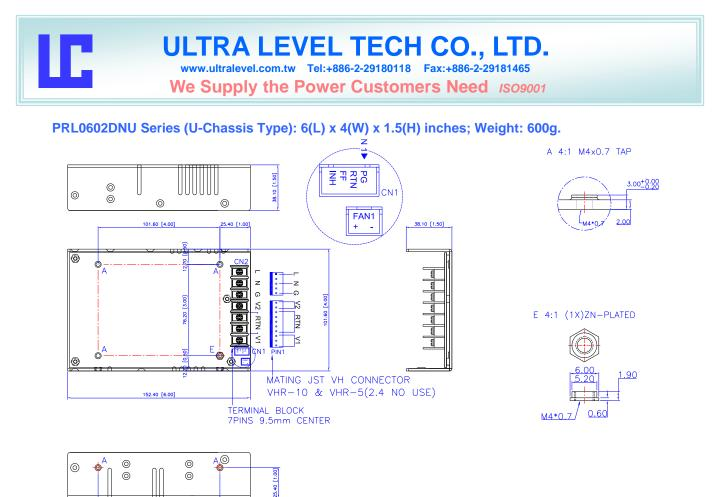
Mating: JST XHP-4 or equivalent (CHYAO SHIUNN JS-2001-04);

Mating Pins: JST SXH-002T-P0.6 FOR AWG 30 to 26.

#### Fan Driver Connector (FAN2):

12VDC/300mA is available to drive an external fan. Mating: JST XHP-2 (2 pins 0.98 pitch) or equivalent (CHYAO SHIUNN JS-2001-02).

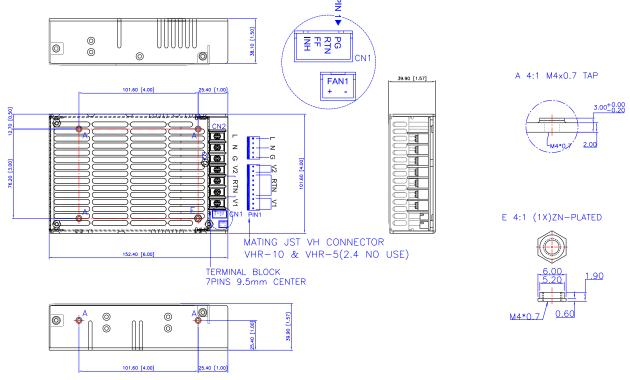
Howder	Molex	
Pin 1: V1	Pins 1 ~ 3: V1	
Pin 2 ~ 3: RTN	Pins 4 ~ 8: RTN	
Pin 4: V2	Pins 9 ~ 10: V2	
Pin 5: GND	Pin 12: GND	
Pin 6: Neutral	Pin 14: Neutral	
Pin 7: Line	Pin 16: Line	



# PRL0602DNC Series (U chassis with Top vented Cover : 6(L) x 4(W) x 1.57(H) inches; Weight: 650g.

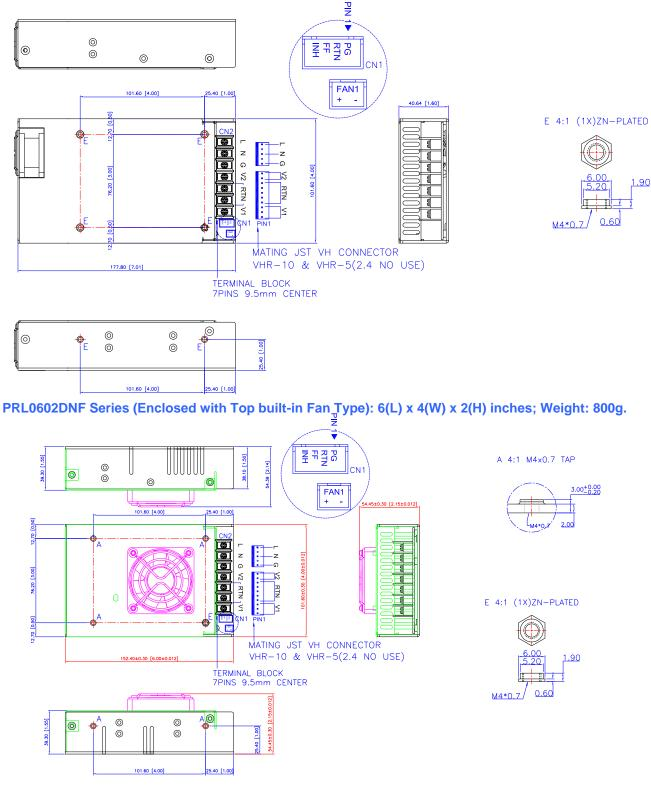
101.60 [4.00]

25.40 [1.00]



Copy Right Ultra Level Tech Co., Ltd 2022, All Right Reserved. Specifications subject to change without notice.

## PRL0602DNE Series (Enclosed with Side built-in Fan Type): 7(L) x 4(W) x 1.6(H) inches; Weight: 750g.



Copy Right Ultra Level Tech Co., Ltd 2022, All Right Reserved. Specifications subject to change without notice.